

HYDROVEN® 12 SERIES

LymphAssist[™] Professional



Expand your options for compression therapy

LymphAssist Professional is an advanced Intermittent Pneumatic Compression (IPC) system which has been designed to offer clinicians a multi-modal treatment option to manage lymphoedema and associated conditions.

Developed in conjunction with Manual Lymphatic Drainage (MLD) therapists, lymphoedema specialists and Tissue Viability nurses, the LymphAssist Professional delivers a gentle and effective treatment for your patients.

In addition to the management of lymphoedema, LymphAssist Professional can also be effective in the management of other oedemas and chronic venous insufficiency.

Clinically proven to be an effective treatment1





Easy to use

Wear over your normal clothes, and begin treatment with a single button press.



Treatment flexibility

Choose between Wave, Sequential and patented LymphAssist mode, each with customisable time and pressure settings.



Discreet design

The pump's portable design and QuietConcept™ technology makes LymphAssist™ an unobtrusive addition to any healthcare environment.



Expansion inserts

A range of garment sizes coupled with 'active' inserts provides an effective treatment for a wide range of limb sizes.

^{1.} Nyree Dunn, Edgar M. Williams, Gina Dolan, and Jane H. Davies. Intermittent Pneumatic Compression for the Treatment of Lower Limb Lymphedema:

A Pilot Trial of Sequencing to Mimic Manual Lymphatic Drainage Versus Traditional Graduated Sequential Compression. Lymphatic Research and Biology.

^{2.} Dependent on garment.



Patented treatment profile

The Hydroven 12 LymphAssist™ Professional pump features three treatment modes.

LymphAssist™ - exclusive to Hydroven

This patented treatment mode replicates the Leduc method of MLD and is made up of two phases designed to first soften the tissues and then clear a pathway for lymph to travel to areas of the body where the lymphatic system is operating more effectively. This process takes approximately 35 minutes to deliver.

Sequential mode

This mode uses a controlled pressure differential between adjacent chambers to help restore the natural hydrostatic balance of the limb being treated.

Wave mode

Wave mode produces a gentle peristaltic cycle ideal for patients who may be unable to tolerate graduated sequential compression.

Arm and upper body lymphoedema treatment designed for you

Providing treatment to the upper body.

Arm

The Lymphassist arm garment uses 12 inflatable chambers to provide treatment from hand to shoulder. Using the principles of manual lymphatic drainage this system gently promotes the healthy movement of excess fluid from the arm.

- Suitable for either arm
- 12 overlapping chambers ensure comfortable treatment and promote movement of lymph in a natural manner
- Easy to put on and take off
- Easy to wipe clean to ensure good hygiene
- · 'Active' inserts accommodate larger limbs while contributing to treatment

For bilateral lymphoedema we recommend the use of our jacket garment. However, if preferred, two single arm garments can be attached to a single pump.

Upper body

The Lymphassist Jacket extends treatment beyond a single limb to both arms and the upper body. Excess fluid is moved around the torso to areas where the lymphatic system is operating more effectively.

- Complete bilateral upper body therapy
- · Treats both arms and the upper body simultaneously

 24 overlapping chambers ensure comfortable treatment and promote movement of lymph in a natural manner

• Easy to put on and take off

• Easy to wipe clean to ensure good hygiene

 Front and back chest inserts accommodate different torso shapes

 Arm inserts for larger limbs

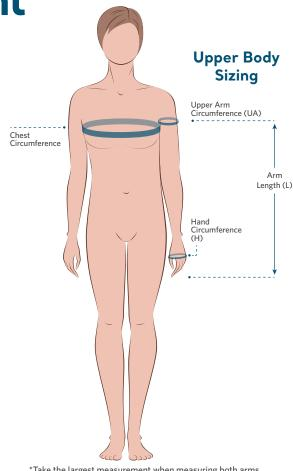




Upper body garment measuring guide

The following guide is intended as an aid to help the user select the correct size garment. When determining the correct size garment:

- Remove any bandaging, stockings or bulky dressings
- · Measure the points as shown on the diagram
- DO NOT pull the measuring tape tight
- Make sure the garment extends beyond the area under treatment. Note that some garments are provided in different lengths
- If circumference measurements exceed those listed, check if inserts are available to provide additional width



*Take the largest measurement when measuring both arms.

LymphAssist (Hydroven 12) Arm

Twelve Chamber Arm Garments

| Order Code | Туре | Arm Length (L) | Upper Arm Circumference (UA) | Hand Circumference (H) |
|------------|----------|----------------|---------------------------------|------------------------|
| 316A68 | Full Arm | 68cm | 30cm to 62cm | 15cm to 44cm |
| 316A78 | Full Arm | 78cm | 30cm to 62cm | 15cm to 44cm |

LymphAssist (Hydroven 12) Arm Insert

Twelve Chamber Arm Inserts

| Order Code | Туре | Arm Length (L) | Additional Width at Upper Arm | Additional Width at Hand |
|------------|----------|----------------|----------------------------------|--------------------------|
| 316AI68 | Full Arm | 68cm | 17cm | 13cm |
| 316AI78 | Full Arm | 78cm | 17cm | 13cm |

LymphAssist (Hydroven 12) Jacket**

24 Chamber Upper Body Garment

| Order Code | Туре | Arm Length (L) | Chest Circumference | Upper Arm Circumference (UA) | Hand Circumference (H) |
|------------|------------------|----------------|---------------------|---------------------------------|---------------------------|
| 316J78 | Long Arm Jacket | 68cm | 80cm to 90cm | 31cm to 60cm | 15cm to 41cm |
| 316J68 | Short Arm Jacket | 58cm | 80cm to 90cm | 31cm to 60cm | 15cm to 41cm |

LymphAssist (Hydroven 12) Jacket Inserts (non-inflating)

| Order Code | Туре | Additional Width | | |
|------------|-------------------------|------------------|-------------------------|--|
| 316JIF | Jacket Insert - Front | 10cm | | |
| 316JIB | Jacket Insert - Back | 10cm | | |
| Order Code | Order Code Type A | | Additional Width - Hand | |
| 316JA78 | Long Arm Jacket Insert | 15cm | 5cm | |
| 316JA68 | Short Arm Jacket Insert | 15cm 5cm | | |

Leg and lower body lymphoedema treatment designed for you

Providing treatment to the whole lower body

Leg

The lymphassist leg garment uses 12 inflatable chambers to provide treatment from thigh to ankle. Using the principles of manual lymphatic drainage this system gently promotes the healthy movement of excess fluid from the leg.

- Suitable for either leg
- 12 overlapping chambers ensure comfortable treatment and promote movement of lymph in a natural manner
- · Easy to put on and take off
- Easy to wipe clean to ensure good hygiene
- 'Active' inserts accommodate larger limbs while contributing to treatment



For bilateral lymphoedema we recommend the use of our trouser garment. However, if preferred, two single leg garments can be attached to a single pump. Expansion inserts available

Whole lower body

The lymphassist trousers use the principles of manual lymphatic drainage to apply gentle treatment to both legs, abdomen, hips and genital area.

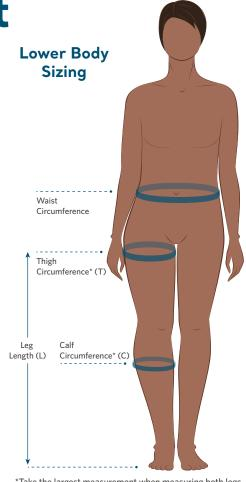
- Treats both legs and the entire lower body simultaneously
- 24 overlapping chambers ensure comfortable treatment and promote movement of lymph in a natural manner
- Easy to put on and take off
- Easy to wipe clean to ensure good hygiene



Lower body garment measuring guide

The following guide is intended as an aid to help the user select the correct size garment. When determining the correct size garment:

- Remove any bandaging, stockings or bulky dressings
- Measure the points as shown on the diagram above
- DO NOT pull the measuring tape tight
- Make sure the garment extends beyond the area under treatment. Note that some garments are provided in different lengths
- If circumference measurements exceed those listed, check if inserts are available to provide additional width



*Take the largest measurement when measuring both legs.

LymphAssist (Hydroven 12) Leg

Twelve Chamber Leg Garments

| Order Code | Туре | Leg Length (L) | Thigh Circumference (T) | Calf Circumference (C) |
|------------|--------------|----------------|-------------------------|------------------------|
| 316L76S | Standard Leg | 76cm | 55cm to 71cm | 33cm to 59cm |
| 316L84S | Standard Leg | 84cm | 55cm to 71cm | 33cm to 59cm |
| 316L76W | Wide Leg | 76cm | 55cm to 79cm | 33cm to 62cm |
| 316L84W | Wide Leg | 84cm | 55cm to 79cm | 33cm to 62cm |

LymphAssist (Hydroven 12) Leg Insert

Twelve Chamber Leg Inserts

| Order Code | Туре | Leg Length (L) | Additional Width at Thigh | Additional Width at Calf |
|------------|------------|----------------|---------------------------|--------------------------|
| 316LI76 | Leg Insert | 76cm | 19cm | 14cm |
| 316LI84 | Leg Insert | 84cm | 19cm | 14cm |

LymphAssist Trousers**

24 Chamber Complete Lower Body Garment

| Order Code | Туре | Leg Length (L) | Waist Circumference | Thigh Circumference | Calf Circumference |
|------------|----------|--|---------------------|---------------------|--------------------|
| 316T78 | Trousers | 98cm (abdomen section additional 29cm) | 110cm to 120cm | 50cm to 78cm | 33cm to 62cm |

LymphAssist Trouser Inserts

| Order Code | Туре | Leg Length (L) | Additional Width at Waist | Additional Width at Thigh | Additional Width at Calf |
|------------|---|--|------------------------------|------------------------------|-----------------------------|
| 316TI | Trousers Insert - Single Leg | 98cm (abdomen section additional 29cm) | 17cm | 17cm | 17cm |
| 316TIS | Trouser Insert Set (2 x leg inserts) | | 34cm | 17cm | 17cm |



"LymphAssist has made an incredible difference and improvement to my condition.

After my first session I realised how heavy my limbs had felt before. I didn't expect the liberating feeling it would give me after just one session – it was quite emotional.

I now own a LymphAssist and use it every day. Prior to this my treatment involved compression garments and daily exercise. I still maintain this but using LymphAssist before exercise has made it so much easier."


Mark - LymphAssist™ user

As a proud member of the Arjo family, we have been committed to supporting healthcare professionals in improving outcomes and enhancing patient wellbeing since 1979. We do this through our proven solutions for Vascular Assessment & Treatment and Fetal & Patient Monitoring. With innovation and customer satisfaction as our guiding principles, we strive for clinical excellence and improved performance, for life.

Manufactured and distributed by Huntleigh Healthcare Ltd. 35 Portmanmoor Road, Cardiff, CF24 5HN, United Kingdom

35 Portmanmoor Road, Cardiff, CF24 5HN, United Kingdom T: +44 (0)29 20485885 sales@huntleigh-diagnostics.co.uk www.huntleigh-diagnostics.com

Registered No: 942245 England & Wales. Registered Office: ArjoHuntleigh House, Houghton Hall Business Park, Houghton Regis, Bedfordshire, LU5 5XF ©Huntleigh Healthcare Limited 2019



As our policy is one of continuous improvement, we reserve the right to modify designs without prior notice.

AW:: 1001043-3



